

NEW PEUGEOT TRAVELLER

PRICES, EQUIPMENT AND

TECHNICAL SPECIFICATIONS

December 2016

Model Year 2016

Peugeot Motor Company PLC Registered Office: Pinley House, 2 Sunbeam Way, Coventry, CV3 1ND. Registered in England No. 148545 Tel.: +44 (0)2476 884000 Fax: +44 (0)2476 884001

Peugeot Motor Company PLC is authorised and regulated by the Financial Services Authority



New Traveller

Available in 3 lengths*, New Peugeot Traveller can carry up to 8 passengers, even in its smallest, Compact body length. It's ideal for customers who are looking for a great MPV alternative.

New Traveller Active



New Traveller Allure



*Long versions will be available in production in early 2017

1. CHOOSE YOUR LEVEL

NEW TRAVELLER ALLURE

Exterior Style

17 inch Alloy wheels Door handles with chrom inserts

Doors

Twin hands-free electric sliding side doors

Comfort & Convenience

Full leather interior trim Electric and heated front seats with massage function Leather steering wheel Front and rear parking sensors Keyless entry

In-car entertainment

Connect Radio: 7 inch touchscreen with DAB, Bluetooth®, USB, audio jack and Mirror Link with HiFi Pack

Lighting & Visibility

Panoramic sunroof Dark rear privacy glass (rows 2 and 3) Electric folding heated door mirrors Xenon headlights

Safety & Security

Head-Up Display Curtain airbags Alarm

NEW TRAVELLER ACTIVE

Exterior Style

Body colour bumpers, door mirrors, door handles and side rubbing strips Front fog lights with cornering lights LED DRLs 17 inch wheel covers

Comfort & Convenience

Automatic dual zone air conditioning Additional rear air conditioning (vents in ceiling console)¹ Rear parking sensors Cruise control with speed limiter Child surveillance mirror

Seating

Tilt and height-adjustable driver's seat Front passenger seats with armrests 3-seater bench (1/3 2/3) in row 2 adjustable by sliding on rails

In-car entertainment

Connect Radio: 7 inch touchscreen with DAB, Bluetooth®, USB, audio jack and Mirror Link 12 volt sockets in cabin and row 2

Lighting & Visibility

Rear tinted windows (rows 2 and 3) Automatic headlights Automatic windscreen wipers Electrochrome rear view mirror Heated, electrically adjustable door mirrors

Doors / Windows

Twin sliding doors Split opening tailgate with dark tinted rear windscreen Front electric windows with 'one-touch' operation Slide opening windows in row 2 (only on Compact models) Fixed windows in row 3

Safety & Security

Full size steel spare wheel Driver attention sensors Driver, front passenger, front lateral airbags

1) Not available on Compact versions

2. VEHICLE PRICING

	LENGTH	ENGINE	Titre Code	CO2 g/km	BASIC MRRP (£)	VAT (£)	TOTAL MRRP (£)	ON THE ROAD MRRP (£)	P11D VALUE	BIK %	Ins. Group
	Compact ⁽¹⁾	BlueHDi 95 manual	1PK0NMPKL5T0A0B0 ACT COMP BHDI95	144	23,215.83	4,643.17	27,859.00	28,720.00	28,520.00	28	tbc
	Compact ⁽¹⁾	BlueHDi 95 S&S ETG6 piloted manual	1PKONMPKLSTOAOBO ACT COMP BHDI95 ETG	135	23,878.33	4,775.67	28,654.00	29,500.00	29,315.00	27	tbc
	Compact ⁽¹⁾	BlueHDi 115 S&S 6-speed manual	1PKONMPKZKTOAOBO ACT COMP BHDI115	133	24,061.67	4,812.33	28,874.00	29,720.00	29,535.00	26	tbc
	Standard	BlueHDi 95 S&S ETG6 piloted manual	1PKONNPKLSTOAOBO ACT STD BHDI95 ETG	139	24,461.67	4,892.33	29,354.00	30,200.00	30,015.00	27	tbc
Active	Standard	BlueHDi 115 S&S 6-speed manual	1PKONNPKZKTOAOBO ACT STD BHDI115	137	24,645.00	4,929.00	29,574.00	30,420.00	30,235.00	27	tbc
	Standard	BlueHDi 150 S&S 6-speed manual	1PKONNPKBKTOAOBO ACT STD BHDI150	139	25,878.33	5,175.67	31,054.00	31,900.00	31,715.00	27	tbc
	Long ⁽²⁾	BlueHDi 95 S&S ETG6 piloted manual	1PK0NPPKLST0A0B0 ACT LONG BHDI95 ETG	139	25,045.00	5,009.00	30,054.00	30,900.00	30,715.00	27	tbc
	Long ⁽²⁾	BlueHDi 115 S&S 6-speed manual	1PKONPPKZKTOA0B0 ACT LONG BHDI115	137	25,228.33	5,045.67	30,274.00	31,120.00	30,935.00	27	tbc
	Long ⁽²⁾	BlueHDi 150 S&S 6-speed manual	1PKONPPKBKTOAOBO ACT LONG BHDI150	143	26,449.17	5,289.83	31,739.00	32,600.00	32,400.00	28	tbc
	Compact ⁽¹⁾	BlueHDi 150 S&S 6-speed manual	1PKONMRKBKTOA0B0 ALL COMP BHDI150	139	29,032.50	5,806.50	34,839.00	35,685.00	35,500.00	27	tbc
	Compact ⁽¹⁾	BlueHDi 180 S&S EAT6 automatic	1PKONMRKAQTOA0BO ALL COMP BHDI180A	151	30,990.83	6,198.17	37,189.00	38,085.00	37,850.00	30	tbc
	Standard	BlueHDi 150 S&S 6-speed manual	1PKONNRKBKTOAOBO ALL STD BHDI150	139	30,615.83	6,123.17	36,739.00	37,585.00	37,400.00	27	tbc
Allure	Standard	BlueHDi 180 S&S EAT6 automatic	1PKONNRKAQTOAOBO ALL STD BHDI180A	151	32,574.17	6,514.83	39,089.00	39,985.00	39,750.00	30	tbc
Allure	Long ⁽²⁾	BlueHDi 150 S&S 6-speed manual	1PKONPRKBKTOAOBO ALL LONG BHDI150	143	31,186.67	6,237.33	37,424.00	38,285.00	38,085.00	28	tbc
	Long ⁽²⁾	BlueHDi 180 S&S EAT6 automatic	1PKONPRKAQTOA0B0 ALL LONG BHDI180A	155	33,157.50	6,631.50	39,789.00	40,685.00	40,450.00	31	tbc

(1) Compact versions will be available in production in January 2017 (2) Long versions will be available in production in April 2017

3.1 CHOOSE YOUR PAINT COLOUR & UPHOLSTERY

0


				Flat colours Metallic colours							
				Bianca White	Dragoon Blue	Black	Rich Oak	Aluminium	Nimbus Grey	Amber Red	Pearl Sand
				POWP	P04P	POXY	M0G6	MOZR	M0VL	M0V7	MOEU
	A		4451	-	_	0		0	0	0	0
Traveller	Active	Grey and dark blue "Ocean" cloth trim	44FY	•	•	0	0	0	0	0	0
Haveaci	Allure	Black "Claudia" full leather	CYFX	•	٠	0	0	0	0	0	0

Cost option



Standard






Dragoon Blue

Bianca White

٠

Black

Metallic colours





Pearl Sand






Rich Oak

r c c

3.2 VEHICLE UPHOLSTERY & WHEELS



Wheel Cover / Alloy Wheel

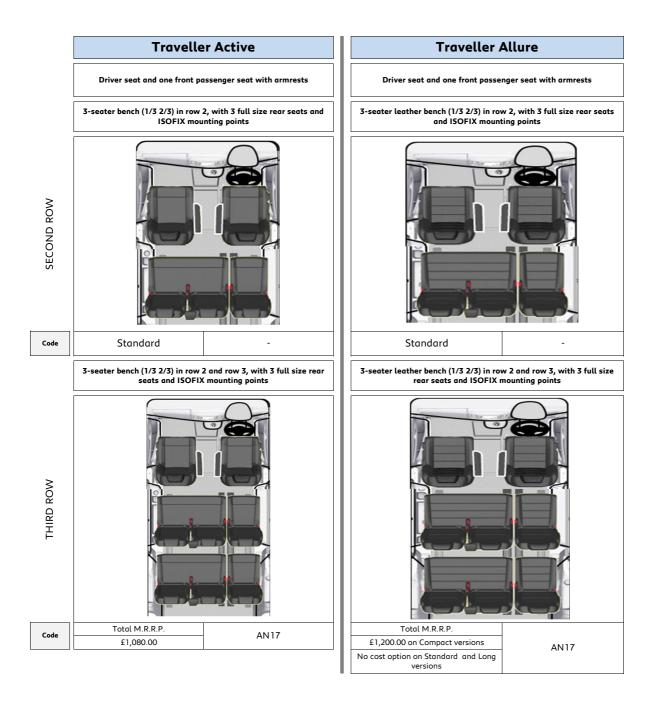






*With Grip Control

3.3 CHOOSE YOUR SEAT CONFIGURATION



4. CHOOSE YOUR OPTIONS

		TRAV	ELLER		Basic M.R.R.P.		
OPTIONS	NOTES			Option code		V.A.T.	Total
		ACTIVE	ALLURE				M.R.R.P.
COMFORT & CONVENIENCE		1					
Front and rear parking sensors with blind spot monitoring		0	-	UB03	£400.00	£80.00	£480.00
Park Assist 180°: Front and rear parking sensors with blind spot monitoring system and Visio Park 180° (rear camera image and zoom displayed on touchscreen)		0	•	UB07	£700.00	£140.00	£840.00
SAFETY & SECURITY		1			1		
Alarm		0	•	AB08	£175.00	£35.00	£210.00
Drive Assist Pack: Adaptive cruise control and collision alert, Active Safety Brake		0	0	RG04	£208.33	£41.67	£250.00
Safety Pack: Lane Departure Warning System, speed limit recognition, intelligent speed adaptation, driver attention alert, smart beam headlights		0	ο	LI01	£300.00	£60.00	£360.00
Curtain airbags		0	•	NF04	£208.33	£41.67	£250.00
LIGHTING & VISIBILITY							
Xenon lights		0	•	LA04	£500.00	£100.00	£600.00
Headlight washers		0	0	ND02	£83.33	£16.67	£100.00
TECHNOLOGY & ENTERTAINMENT		-1		1		r	
Connect Nav: 7 inch touchscreen with 3D connected navigation, DAB radio, Bluetooth handsfree, USB port, audio jack, tri-tuner, Mirror Link		0	0	WL3J	£200.00	£40.00	£240.00
EXTERIOR STYLE							
Dark privacy glass on row 2 and 3	Not available on Compact versions	0	•	VD18	£150.00	£30.00	£180.00
Metallic paint		0	0	M0	£433.33	£86.67	£520.00
Black Paint		0	0	P0XY	£208.33	£41.67	£250.00
WHEELS		-1				r	
17 inch alloy wheels with Agilis tyres		0	•	ZHCQ	£333.33	£66.67	£400.00
Grip Control, including 17 inch wheel covers and 215/60 R17 3PMSF tyres	Not available on BlueHDi 95 manual and BlueHDi 95 ETG6 versions	0	-	ZHCL	£566.67	£113.33	£680.00
Grip Control, including 17 inch alloy wheels and 215/60 R17 3PMSF tyres	Not available on BlueHDi 95 manual and BlueHDi 95 ETG6	0	-	ZHCS	£900.00	£180.00	£1,080.00
	versions	-	0	ZHCS	£566.67	£113.33	£680.00
DOORS & WINDOWS							
Easy Entry Pack: Keyless entry and start, twin electric sliding side doors with handsfree opening and electronic locking of fuel filler cap.		0	•	D501 (brings YD01 & HL04)	£1,166.67	£233.33	£1,400.00
Panoramic roof		0	•	ОК01	£416.67	£83.33	£500.00
TOWING							
Fixed swan neck towbar		0	0	AQ06	£200.00	£40.00	£240.00
Demountable swan neck towbar		0	0	AQ05	£250.00	£50.00	£300.00
SEATING							
3-seater bench (1/3 2/3) in row 3, with 3 full size rear seats on rails		0		AN 17	£900.00	£180.00	£1,080.00
3-seater bench (1/3 2/3) in row 3 on rails, with leather seat trim	Only on Compact versions		0	AN 17	£1,000.00	£200.00	£1,200.00
3-seater bench (1/3 2/3) in row 3 on rails, with leather seat trim	Only on Standard and Long versions		•	AN 17	£0.00	£0.00	£0.00
CONVERTER EQUIPMENT							
Conversion interface box		0	-	QC01	£250.00	£50.00	£300.00

Standard
 No cost option
 O Cost option

5.1 CHOOSE YOUR EQUIPMENT

	_		
	TRAV	ELLER	
EQUIPMENT	JE	RE	NO.
	ACTIVE	ALLURE	
INTERIOR TRIM			
Grey and dark blue "Ocean" cloth trim	•		
Full leather "Claudia" cloth trim		•	[
WHEELS AND TYRES			
17 inch full wheel covers (Tyres: 215/60 R17)	•		
17 inch alloy wheels (Tyres: 215/60 R17)	0	•	l
Full size spare wheel	•	•	
SAFETY & SECURITY			
ABS with Electronic Brakeforce Distribution (EBD)	•	•	
Electronic Stability Control (ESC)	•	•	
Hill Start Assist function	•	•	
Ture pressure sensors	•	•	
Alarm	0	•	
	Ť		
Driver, front passenger, front lateral, head-thorax airbags	•		
Driver, front passenger, front lateral, head-thorax and curtain airbags		•	
Five 3-point inertia reel seat belts	•	•	
Unfastened seatbelt visual warning system on driver and front passenger seats	•	•	
Three ISOFIX mounting points with top tether on all rear seats	•	•	
Remote central locking with deadlocks	•	•	
Head Up Display		•	
Cruise control with speed limiter	•		
Coffee break alert	•	•	
LIGHTING & VISIBILITY			
Panoramic sunroof (with dark tinted glass and sliding blind)	0	•	
Automatic lights and windscreen wipers	•	•	
LED Daytime Running Lights	•	•	
Front fog lights	•	•	
Cornering Lights	•	•	
Xenon lights	0	•	
3-seater bench (1/3 2/3) in row 3, with 3 full size rear seats on rails	•	•	
3-seater bench (1/3 2/3) in row 3 on rails, with leather seat trim	•	•	
3-seater bench (1/3 2/3) in row 3 on rails, with leather seat trim	1		
EXTERIOR			
Body colour bumpers and side rubbing strips	•	•	
Door mirrors:	· ·		
Body colour electrically heated door mirrors	•		
Body colour electrically heated and folding door mirrors	-	•	
Door handles:		•	
Body colour painted door handles	•		
	•	•	
Body colour painted door handles with chrome inserts		•	<u> </u>

Standard
No cost option
O Cost option

5.2 CHOOSE YOUR EQUIPMENT

	TRAV	ELLER	
EQUIPMENT	ACTIVE	ALLURE	NOTES
COMFORT & CONVENIENCE			
Height and reach adjustable steering wheel	٠		
Height and reach adjustable leather steering wheel		٠	
Automatic digital dual zone air conditioning	•	•	
Air conditioning in row 2 (vents in ceiling console)	•	٠	Not available on Compact versions
Front electric windows one touch operation	•	•	
Rear parking sensors	٠		
Park Assist 180°: Front and rear parking sensors with blind spot monitoring system and Visio Park 180° (rear camera image and zoom displayed on touchscreen)		•	
Remote central locking with deadlocks	•	•	
Peugeot Open & Go system		•	
Fold-down aircraft style tray tables (integrated into back of front seats)	•	•	
Integrated retractable rear side window sun blinds	•	•	
2 cup holders, one on driver side and one on passenger side on the top of the dashboard	•	•	
12 volt sockets (cabin and rear)	•	•	
Additional non programmable heating (WEBASTO)		•	
Acoustic Pack (Acoustic windscreen and wider lateral window)	•	•	
DOORS AND WINDOWS			
Twin sliding doors	•		
Easy Entry Pack: Keyless entry and start, twin electric sliding side doors with handsfree opening and electronic locking of fuel filler cap.		•	
Split opening tailgate with dark tinted rear windscreen	•	•	
Slide opening tinted windows in row 2 fixed tinted windows in row 3 (approx. 30% opacity)	•		Only available on Compact versions
Fixed tinted windows in row 2 and row 3 (approx. 70% opacity)	•		Only available on Standard and Long versions
Fixed dark tinted windows in row 2 and row 3 (approx. 90% opacity)		•	Only available on Standard and Long versions
DRIVER INFORMATION			
7 inch Touchscreen (used to control all primary vehicle functions)	•	•	
Audiable warnings (door open, lights on, etc)	•	•	
SEATING			
Tilt and height-adjustable driver's seat and front passenger's seat	•	•	
Driver's and front passenger's armrests	•		
3-seater bench (1/3 2/3) in row 3, with 3 full size rear seats on rails			
3-seater bench (1/3 2/3) in row 3 on rails, with leather seat trim	•	•	
3-seater bench (1/3 2/3) in row 3 on rails, with leather seat trim	0	•	No cost option on Allure versions (Only on Standard and Long) Cost option on Active versions and Compact Allure versions
STORAGE			
Glovebox	•	•	
Closable storage on the top of the dashborad	•		
Illuminated and refrigirated storage on the top of the dashborad		•	
IN-CAR ENTERTAINMENT			· · · · · · · · · · · · · · · · · · ·
Connect Radio: 7 inch touchscreen with DAB radio, Bluetooth handsfree, USB port, audio jack, bi-tuner and Mirror Link	•		
Connect Radio: 7 inch touchscreen with DAB radio, Bluetooth handsfree, USB port, audio jack, bi-tuner and Mirror Link + HiFi Pack (5 speakers + 4 tweeters + subwoofer)		•	

Standard
No cost option
Cost option

6.1 KNOW EVERYTHING ABOUT YOUR NEW TRAVELLER

VERSIONS	BlueHDi 95 manual	Blu	eHDi 95 S&S E	TG6	BlueHDi	115 S&S 6-spee	ed manual	BlueH	Di 150 S&S 6-spee	ed manual	BlueHDi 180 S&S I		AT6	
	Traveller	Traveller	Traveller	Traveller	Traveller	Traveller	Traveller	Traveller	Traveller	Traveller	Traveller	Traveller	Traveller	
	Compact	Compact	Standard	Long*	Compact	Standard	Long*	Compact	Standard	Long*	Compact	Standard	Long*	
ENGINE														
Capacity (cc)	1560		1560		[1560		Î	1997		1	1997		
Cylinders / Valves	4/8		4/8			4/8			4/16			4/16		
Max power CEE (kW/rpm)	70 / 3750		70 / 3750			85 / 3500			110 / 4000			130 / 3750		
Max torque CEE (Nm/rpm)	210 / 1500		240 / 1750			300 / 1750			370 / 2000			400 / 2000		
Bore and stroke (mm)	75 x 88.3		75 x 88.3			75 x 88.3			85 x 88			85 x 88		
Fuel system		Diesel - High p	oressure turbo-	charged direct ir	jection				Diesel	- High pressure tur	bo-charged direct	t injection		
Euro status				Euro 6						Eu	ro 6			
Stop & Start system	-		•			•			•			•		
TRANSMISSION														
								on Standard						
Gearbox	Manual		Piloted manual	l		Manual		and Long				Automatic		
Number of gears	5		6			6		versions	6			6		
PERFORMANCE (All figures driver alone)					•									
Max speed (mph)	90		90		1	99	99 106				106			
0-62mph (secs)	15.9		15.9			13.4			11		11			
ECONOMY MPG (Litres/100km) Urban cycle	47.1 (6.0)	53.3 (5.3)	51 /	1 (5.5)	51.4 (5.5)	50.4 (5.6)	50.4 (5.6)	47	.9 (5.9)	47.9 (5.9)	46	3 (6.1)	44.8 (6.3)	
Extra urban	54.3 (5.2)	55.4 (5.1)		5 (5.3)	57.6 (4.9)	56.5 (5.0)	56.5 (5.0)		.6 (4.9)	53.3 (5.3)		3 (5.4)	51.4 (5.5)	
Combined	51.4 (5.5)	54.3 (5.2)		5 (5.4) 5 (5.4)	55.4 (5.1)	54.3 (5.2)	54.3 (5.2)		.3 (5.3)	51.4 (5.5)	49.6 (5.7)		47.9 (5.9)	
CO ₂ EMISSIONS (g/km)	144	135		39	133	137	137		139	143	151	151	155	
WEIGHTS (kg) with 9 seats														
Payload (2)	1073	1081	1097	1095	1099	1109	1118	1098	1110	1117	1097	1115	1115	
3-seater bench (1/3 2/3) in row 3, with 3 full size rear seats on rails	1512	1539	1573	1605	1536	1571	1612	1597	1630	1673	1628	1655	1705	
2/3) in row 3 on rails, with leather seat trim	2585	2620	2670	2700	2635	2680	2730	2695	2740	2790	2725	2770	2820	
2/3) in row 3 on rails, with leather seat trim	1500	1500	1500	1500	1500	1500	1500	1500	1500	1500	1500	1500	1500	
Max plated rear axle (3)	1500	1500	1500	1500	1500	1500	1500	1500	1500	1500	1500	1500	1500	
Gross Train Weight (GTW)	3990	4020	4070	4100	4035	4080	4130	4600	4640	4690	4330	4370	4420	
Maximum braked towing weight (4)	1800	1800	1800	1800	1800	1800	1800	2300	2300	2300	2000	2000	2000	
Maximum unbraked towing weight	750	750	750	750	750	750	750	750	750	750	750	750	750	
Maximum towball weight	72	72	72	72	72	72	72	92	92	92	80	80	80	
BRAKES Front/Rear						V	entilated discs /	discs						
TURNING CIRCLE between kerbs (m)						11.3 for Com	pact / 12.4 for St	tandard and Lor	ng					
SUSPENSION														
SUSPENSION														

*Long versions will be available in production in early 2017

(1) Without driver. Kerb weight is calculated including oil, water, lubricants, tools, spare wheel and 90% full fuel tank. Weights may change with the addition of equipment.

(2) Difference between GVW and kerb weight.

(3) Within limits of GVW.

(4) Maximum recommended towing weight within limits of GTW.

6.2 KNOW EVERYTHING ABOUT YOUR NEW TRAVELLER

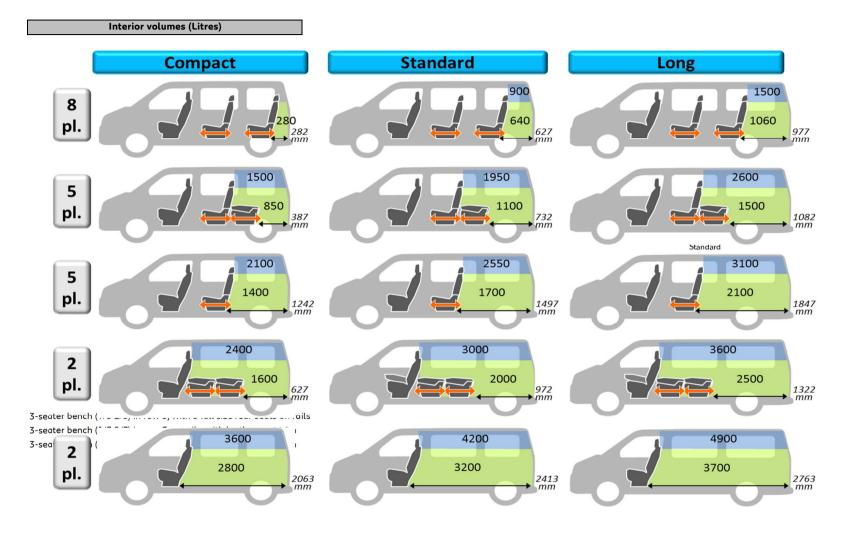
VERCIONS	TRAVELLER					
VERSIONS	Compact	Standard	Long*			
Exterior dimensions (mm)						
Length	4606	4956	5309			
Front overhang		881				
Wheelbase	2930	327	75			
Rear overhang	8	03	1153			
Width (excluding door mirrors)		1920				
Width (door mirrors unfolded)		2204				
Front track at wheel centre		1627				
Rear track at wheel centre		1600				
Height (1)	1905	189	90			
Height with raised suspension (1)	1945	1935	1940			
Dimensions of rear doors (mm)*						
Maximum width of rear doors	1229	1212				
Maximum height of rear doors		1177				
Minimum load sill height (1)	587	584	tbc			
Maximum load sill height (1)	610	653	tbc			
Dimensions of side doors (mm)						
Width of aperture	743	93	3			
Height of aperture		1181				
Interior dimensions (mm)						
Maximum load height	1334	1337	tbc			
er Haximum load length (with folding 1 st row passenger se	2811	3161	tbc			
er <mark>E</mark> Load length (behind the 1 st row)	2063	2413	tbc			
er bLoad width between wheel arches		1228				
Maximum waiste width 1 st row / 2 nd row / 3 rd row		1515 / 1586 / 1570				
Interior volumes (L)* (see over 7.3)						
Boot load volume (seat height) (2)	1400	1700	tbc			
Boot load volume (roof height) (2)	2100	2550	tbc			
Maximum number of seats	8	8	8			
Turning circle (m)						
Turning circle between kerbs	11.3	12.	.4			
Turning circle between walls	11.8	12.	.9			

(1) Vehicle in running order

(2) In a standard configuration (without third row)

*data to be confirmed following homologation

6.3 KNOW EVERYTHING ABOUT YOUR NEW TRAVELLER



Volume top the to of the seat back Volume to the roof

FURTHER INFORMATION

MANUFACTURERS RECOMMENDED RETAIL PRICE ON THE ROAD

The On the Road MRRP featured includes the following:

Tax band	CO2 (g/km)	First Year VED	Annual Tax	First Reg fee	First Reg fee Delivery Charge		Total OTR Costs
Α	Up to 100	£0.00	£0.00	£55.00	£550.83	£110.17	£716.00
В	101-110	£0.00	£20.00	£55.00	£550.83	£110.17	£716.00
С	111-120	£0.00	£30.00	£55.00	£550.83	£110.17	£716.00
D	121-130	£0.00	£110.00	£55.00	£550.83	£110.17	£716.00
E	131-140	£130.00	£130.00	£55.00	£550.83	£110.17	£846.00
F	141-150	£145.00	£145.00	£55.00	£550.83	£110.17	£861.00
G	151-165	£180.00	£180.00	£55.00	£550.83	£110.17	£896.00
н	166-175	£295.00	£205.00	£55.00	£550.83	£110.17	£1,011.00
1	176-185	£350.00	£225.00	£55.00	£550.83	£110.17	£1,066.00
J	186-200	£490.00	£265.00	£55.00	£550.83	£110.17	£1,206.00
к	201-225	£640.00	£290.00	£55.00	£550.83	£110.17	£1,356.00
L	226-255	£870.00	£490.00	£55.00	£550.83	£110.17	£1,586.00
м	Over 255	£1,100.00	£505.00	£55.00	£550.83	£110.17	£1,816.00

VAT is calculated at 20%

VAT is not applicable to cars sold in the Channel Islands

PEUGEOT 3 YEARS OF WARRANTY

All vehicles first registered in the UK and purchased from a UK Peugeot Dealer benefit from a Peugeot 2 year unlimited mileage manufacturer's warranty and a free optional additional 1 year of warranty provided by the Peugeot Dealer Network in the UK.

PEUGEOT ASSISTANCE

3-seater bench (1/3 2/3) in row 3, with 3 full size rear seats on rails

3-seater bench (1/3 2/3) in row 3 on rails, with leather seat trim

Full details are available at www.peugeot.co.uk

TERMS AND CONDITIONS

Every endeavour has been made to ensure that the information, details and descriptions set out in this literature are correct, at the time of going to print.

It is our policy to continually improve our vehicles in every way. We reserve the right to modify our vehicles price, specification (including colour), equipment, accessories and characteristics or to discontinue any model, without notice, at any time.

To avoid any misunderstandings you are advised to check with your Peugeot Dealer the specification (including colour), equipment accessories and equipment relating to any Peugeot vehicle and the exact cost and availability prior to ordering.

Where a feature is described as an option in this publication it should be assumed that it is at extra cost unless specifically stated otherwise.

Issued by Sales and Marketing, Peugeot Motor Company PLC, Pinley House, Sunbeam Way, Coventry, CV3 1ND.

For further information call Peugeot on 0845 200 1234 or visit our website at www.peugeot.co.uk



